

Pro-Bel Group Ltd.

765 Westney Road South Ajax, Ontario, Canada L1S 6W1 Toll Free: (800) 461-0575 Tel: (905)-427-0616 Fax: (905)-427-2545

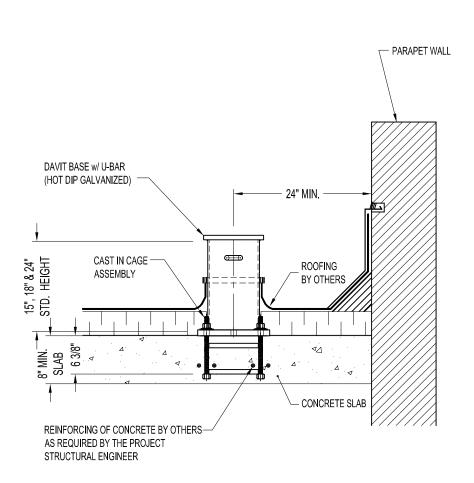
Email: info@pro-belgroup.com

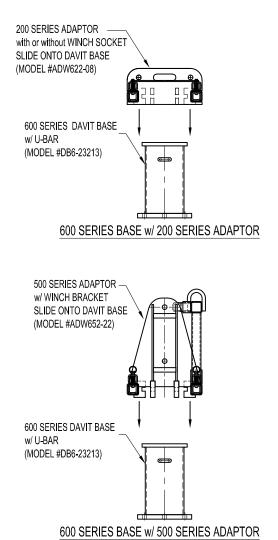
NOTES:

- 1. 8'-6" MAX. REACH WITH 1,000 lbs. WORKING LOAD.
- 2. DAVIT BASE ASSEMBLY SHOWN AS CAST INTO CONCRETE SLAB (DAVIT CAGE).
- 3. ASSEMBLY SHOWN IS STANDARD 15", 18" & 24" HIGH MODELS FOR MINIMUM SLAB THICKNESS OF 8".
- 4. ASSEMBLY SHOWN CAN BE USED WITH 200 & 500 SERIES ADAPTOR FOR ALL TYPE OF DAVIT ARMS.

IMPORTANT:

- 1. DAVIT BASES ARE DESIGNED TO A TYPICAL SUSPENSION LOAD OF 1,000 lbs. (4.5 KN), WITH A FACTOR OF SAFETY OF 4 AGAINST FRACTURE OR DETACHMENT.
- 2. IT IS THE RESPONSIBILITY OF THE STRUCTURAL ENGINEER FOR THE OVERALL PROJECT TO ENSURE THAT THE STRUCTURE ON WHICH THE SAFETY EQUIPMENT BY PRO-BEL IS INSTALLED, IS REINFORCED TO WITHSTAND THE LOADS INDICATED ON THIS DRAWING.







Pro-Bel Group Ltd.

765 Westney Road South Ajax, Ontario, Canada L1S 6W1 Toll Free: (800) 461-0575 Tel: (905)-427-0616 Fax: (905)-427-2545

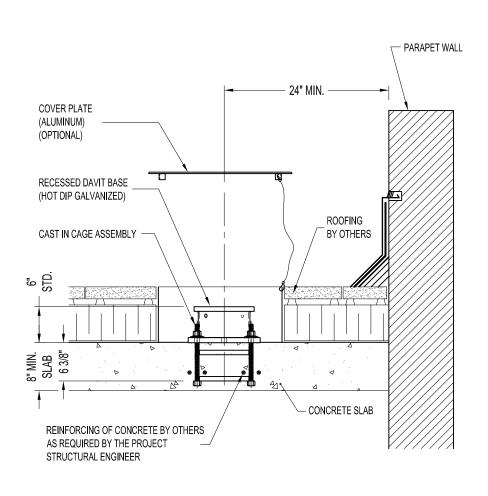
Email: info@pro-belgroup.com

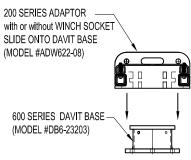
NOTES:

- 1. 8'-6" MAX. REACH WITH 1,000 lbs. WORKING LOAD.
- 2. DAVIT BASE ASSEMBLY SHOWN AS RECESSED SITUATION, CAST INTO CONCRETE SLAB (DAVIT CAGE).
- 3. ASSEMBLY SHOWN IS STANDARD 6" HIGH MODELS FOR MINIMUM SLAB THICKNESS OF 8".
- 4. ASSEMBLY SHOWN CAN BE USED WITH 200 & 500 SERIES ADAPTOR FOR ALL TYPE OF DAVIT ARMS.

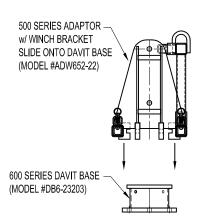
IMPORTANT:

- 1. DAVIT BASES ARE DESIGNED TO A TYPICAL SUSPENSION LOAD OF 1,000 lbs. (4.5 KN), WITH A FACTOR OF SAFETY OF4 AGAINST FRACTURE OR DETACHMENT.
- 2. IT IS THE RESPONSIBILITY OF THE STRUCTURAL ENGINEER FOR THE OVERALL PROJECT TO ENSURE THAT THE STRUCTURE ON WHICH THE SAFETY EQUIPMENT BY PRO-BEL IS INSTALLED, IS REINFORCED TO WITHSTAND THE LOADS INDICATED ON THIS DRAWING.





600 SERIES BASE w/ 200 SERIES ADAPTOR



600 SERIES BASE w/ 500 SERIES ADAPTOR

DB6-23203: 600 SERIES RECESSED DAVIT BASE (CAST IN CAGE)